





Outline:

- Improving sound quality by using Oxygen Free Copper(OFC)wire
- High inductance, high current, low magnetic loss, . low ESR, small parasitic capacitance
- Magnetically Shielded structure with low magnetic flux leakage Low DC resistance, Support High-currents

Features:

- Core material:Ferrite
- Enviromental:RoHS compliant, halogen free
- Weight:8.70g
- Moisture Sensitivity:Level (MSL) 1 .

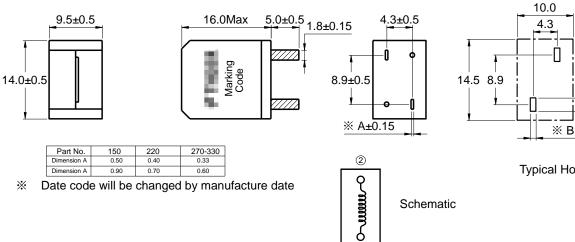
Schematic

1

- (unlimited floor life at <30° C /85% relative humidity)
- Operating temperature range: -40°C~+125°C (including coil's self temperature rise).
- Storage temperature range: -40°C ~+125°C

Application:

- Designed Best suited as LPE Inductor for Digital Ampilifier (Class-D Amp)
- Support high-output of AV Amplifiers and Car Amplifiers and so on



2 Electrical Characteristics

*

1 Product Dimensions (mm)

Part No.	Inductance (µH)%1	D.C.R.	(mΩ)	lsat (A)%2	Irms (A) ※3
	±20%	Typical	Max	Typical	Typical
TGV1495A-150M	15.0	5.50	6.80	8.30	11.0
TGV1495A-220M	22.0	8.00	10.0	7.20	9.00
TGV1495A-270M	27.0	12.7	15.7	7.00	7.30
TGV1495A-330M	33.0	13.7	17.0	6.20	7.00

Typical Hole Pattern

All data is tested on 25°C ambient temperature

2.4

1.Inductance measure condition at 1kHz,0.25V

2.Isat: the actual value of DC current when the Inductance decrease 25% of its initial Value 3.Irms: The actual value of DC current when the

Temperature rise is ΔT40°C(Ta=25°C)

3 How to Order:

	TGV1495A-120M		
Model]]]]		
Dimensions-			
Value Code			
Tolerance			

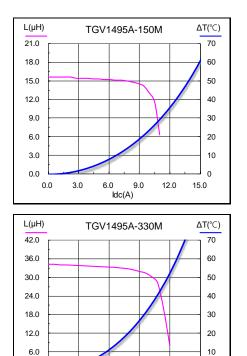
Anhui Tiger Co., Ltd



4 Saturation Current vs Temperature Rise Current Curve

0

10.0



4.0 6 ldc(A)

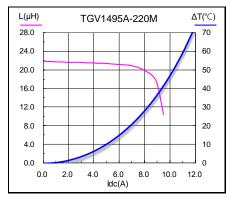
6.0

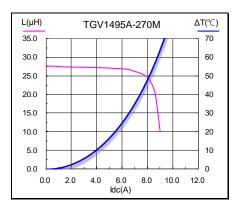
8.0

0.0

0.0

2.0



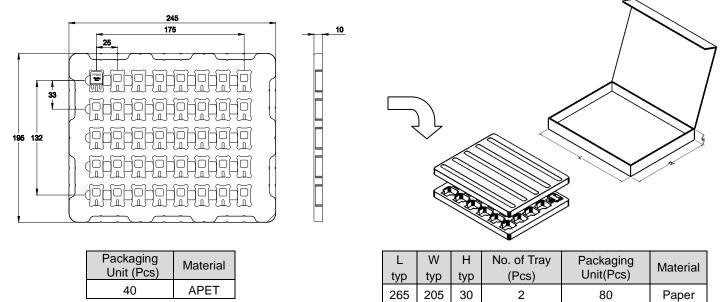


Anhui Tiger Co., Ltd

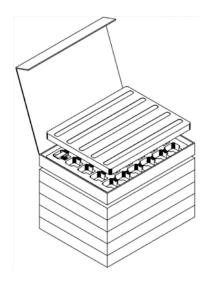


5 Packing Specification

5.1 Plastic Tray Dimensions (mm)



5.2 Packing(mm)





L typ	W typ	H typ	No. of Inner Carton	Packaging Unit(Pcs)	Material
275	232	255	8	640	Paper

Anhui Tiger Co., Ltd



6 Notice of Use

- 6.1 Special remind:Circuit design, component placement, PCB size and thickness, cooling system and etc. all will affect the product temperature. Please verify the product temperature in the final application.
- 6.2 Product in packing storage condition:temperature 5~40°C, RH≤70%.
 If taking out for use, the remaining products should be sealed in plastic bags and preserved in accordance with the above conditions, to avoid oxidation of terminals (electrodes), affecting soldering status.
- 6.3 A storage of Codaca Electronic products for longer than 12 months is not recommended, Within other effects, the terminals may suffer degradation, resulting in bad solderability. Therefore, all products shall be used within the period of 12 months based on the day of shipment.
- 6.4 Do not keep products in unsuitable storage conditions, such as areas susceptible to high temperatures, high humidity, dust or corrosion.
- 6.5 Always handle products with care.
- 6.6 Don't touch electrodes directly with bare hands as oil secretions may inhibit soldering. Always ensure optimum conditions for soldering.
- 6.7 When this product will be used on a similar or new project to the original one, sometimes it might be unable to satisfy the specifications due to different condition of usage.
- 6.8 This inductor itself does not have any protective function in abnormal condition, such as overload, short-circuit, open-circuit conditions, etc. Therefore, it shall be confirmed that there is no risk of smoke, fire, dielectric withstand voltage, insulation resistance, etc., or use in abnormal conditions protective devicesor protection circuit in the end product.
- 6.9 Hi-Pot test with higher voltage than spec value will damage insulating material and shorten its life.
- 6.10 If using in potting compound, the magnet wire coating might be damaged, please consult with us.
- 6.11 Refrain from rinsing coils. If necessary, please consult with us.